#### 2019 Legislative Session Debrief

## Nate Pamplin, Policy Director Raquel Crosier, Legislative Director Morgan Stinson, Budget



## Agenda



- Major outcomes
- After Action Review:
  - What went well
  - Where can we improve our approach
- What decisions were made as a result of the \$15M shortfall for 2019-21

# Agency Request Legislation



Recreational License Fee Bill (HB 1708/ SB 5692) — was not adopted


ADA Discounts (HB 1230) – was not adopted

**CRSSE (SB 5871)** – was not adopted



# Orca Legislation

- Oil transportation (HB 1578)
- Chinook abundance (HB 1579)
- Orca and vessels (SB 5577)
- Whale watching (SB 5918)





#### Wolf Bill – House Bill 2097

- Initiates Periodic
   Status Review
- Provides funding for additional conflict staff in NE Washington
- Provides funding for non-lethal deterrents and NE WA Grant Program





# Cougar Bill – House Bill 1516



- Directs WDFW to establish a training program for nonlethal pursuit of black bears, cougars, or bobcats
- Focused on protecting livestock, domestic animals, private property, and public safety

## Other Legislation

#### Hunter Pink - (SB 5148)

Passed. Will require rulemaking.

#### **PILT -** (HB 1662/ SB 5696)


 Bill failed but funded in the budget along with move to Treasurer's.

#### **Clean Water Act - (SB 5322/ HB 1261)**

Failed but FWC rulemaking still advancing.

#### **Harassment Investigations - (HB 2020)**

 Passed. Will adjust state HR policies to protect identities in investigations.





#### What went well

- Strong partners; BPAG members, environmental community, fishing and hunting groups, tribes, etc.
- Recreational License Fee Bill: Simple, easy to describe
- Passionate sponsors & bipartisan support
- Good work sessions and hearings
- Regular update calls and emails (internal and external)
- Good communication with Gov & Leg staff
- Well-staffed Leg team (Intern, DJAs)





#### What can we learn from?



- Need to improve communication with key sectors
- Timing matters NOF, FWC, wolf and cougar management, etc.
- Increase interim work with sponsors in development of legislative strategy
- Facilitate dialogue between legislators before session starts on divisive issues
- Develop tools to simplify complex issues like fisheries management (infographics, PSAs, etc.)
- Unions would have been more effective if mobilized earlier
- Avoid confusion for how we described portions of our new enhancements that were actually back-filling one-time investments



# **Budget Outcomes**





# **Budget Items**

Bad news

We aren't whole yet.

No Fee Bill

A lot of our funding is "one-time."

Some of it is only good for one fiscal year.



## **Budget Items**

Good news

We now have more state general fund than any other natural resource agency.

New Orca work

Great capital budget: \$58M in re-appropriations and \$53.1M in new funding.

WWRP: \$85M overall; \$15M for WDFW projects.

We'll need to continue to work towards a permanent funding fix.



#### **Problem Statement**

Maintain/buyback packages

No revenue to back state wildlife account and block grant

- COLAs
- Cost increases
- Fund splits

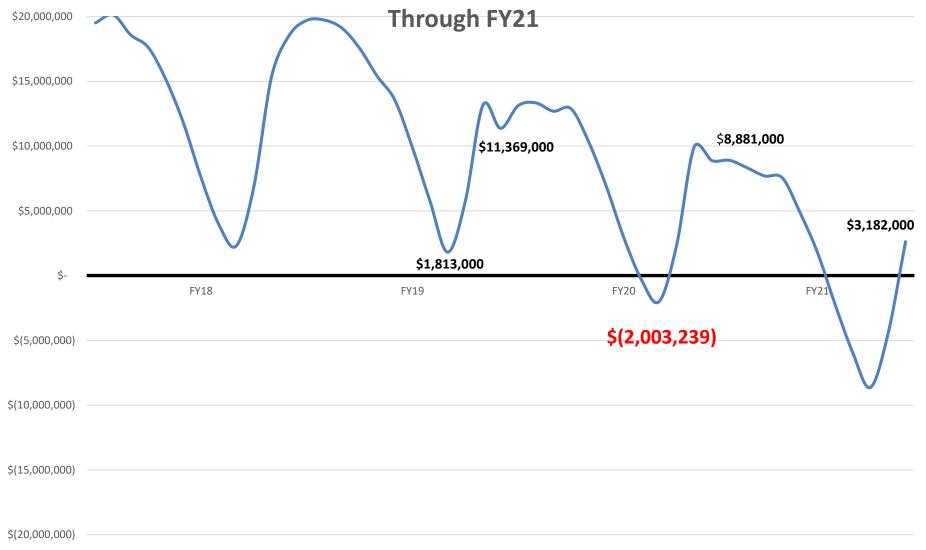


#### **Problem Statement**

	2019 - 21 Biennium		2021 - 23 Biennium		
Problem Statement	FY 2020	FY 2021	FY 2022	FY 2023	
Anticipated Structural Deficit (already cut \$2M)	-13,668	-13,668	-13,668	-13,668	
Columbia R. Salmon and Steelhead Endorsement (expires July 1)	-1,480	-1,480	-1,480	-1,480	
Cost of sustaining 2017-19 one-time enhancements	-2,273	-2,273	-2,273	-2,273	
Cost of Living Adjustments and Central Service Cost Increases not Backed by Revenue	-2,369	-3,974	-3,974	-3,974	
Legislatively Mandated Efficencies (cuts)	-247	-247	-247	-247	
Decline in Federal Block Grants (PR & DJ)	-1,500	-1,500	-1,500	-1,500	
Total Problem Statement	-21,537	-23,142	-23,142	-23,142	



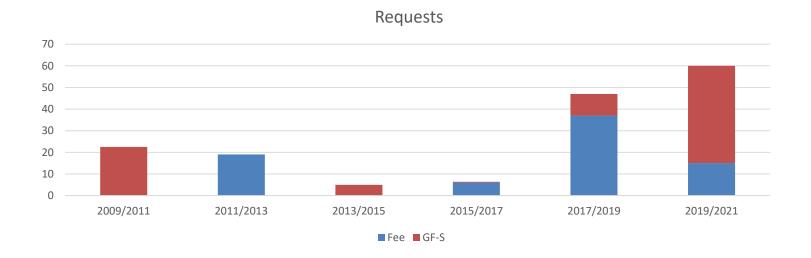
#### State Wildlife Account (Fund 104) Cash Balance Projection



Negative Cash Balance: March 2020



## Leg / Budget Outcomes Over Time



# 50 40 30 20 10 0 -10 2009/2011 2011/2013 2013/2015 2015/2017 2017/2019 2019/2021 -20 -30 -40 \*Surcharge all fees \* Rec fee only \* Comm fee only

■ Fee ■ GF-S ■ Disco Pass

**Outcomes** 



# **Budget Items**

Let's look at what we did get.



#### WDFW Budget Outcomes

Maintain/Buy-back Decision Packages	Requested	<u>GFS</u>		Cost Type
Operating Budget Support For Maintain Packages	\$31,000		\$24,150	One-Time
<ul> <li>Maintain public health and safety, Shellfish</li> <li>Wildlife conflict response</li> <li>Maintain fishing and hatchery production</li> <li>Maintain land management</li> <li>Maintain hunting</li> <li>Maintain conservation</li> <li>Maintain customer service</li> </ul>				

<sup>\*</sup> No fee bill (\$14M) and no re-authorization of Columbia River Salmon and Steelhead Endorsement (\$3M)

#### WDFW Budget Outcomes - Orca

Hatchery Production	<u>GFS</u>	<u>WLS</u>	<u>Other</u>	Cost Type
WDFW Hatcheries	\$7,000		_	- On-going
Tribal Hatcheries	\$4,889	)	_	- One-Time
PUD Hatcheries	\$600	)	_	- One-Time
Prey Workgroup Recommendations	\$2,721	•	_	- Ongoing



#### WDFW Budget Update

Orca: Prey Workgroup Items

Prey Workgroup Recommendations	GFS	<u>WLS</u>	<u>Other</u>	Cost	<u>Type</u>
<b>Barrier Removal Prioritization</b>	\$278	_		-	One-time
Shoreline Armoring Tech. Asst.	\$77	_		-	One-time
Fish Screen Rulemaking	\$616	_		-	One-time
HPA Rulemaking	\$86	_		-	One-time
Re-establish salmon runs	\$524	_	,	-	One-time
McNary Dam Predator Evaluation	\$400	_		-	One-time
Forage Survey and Harvest Evaluation	\$743	-		_	One-time



## WDFW Budget Update

#### Orca Unfunded Items

Orca	<u>GFS</u>	<u>WLS</u>	<u>Other</u>	Cost Type
Pinniped Work		-	-	_ Not Included
Orca Taskforce Facilitation		-	-	_ Not Included
Snake River Dam		-	-	_ Governor's



# WDFW Budget Update

#### **Enhance Packages**

Enhancement Decision Packages	<u>GFS</u>	<u>WLS</u>	<u>Other</u>	Cost Type
Enhance conservation	\$640		-	One-time
Enhance Regional Fishery Enh. Groups	\$700	-	\$771	One-time



## **Budget Balancing Decisions**

- Elimination of after-hours customer service
   Licensing call center contract
- Puget Sound salmon monitoring
- Hiring restrictions 4% vacancy savings accomplished by holding positions open

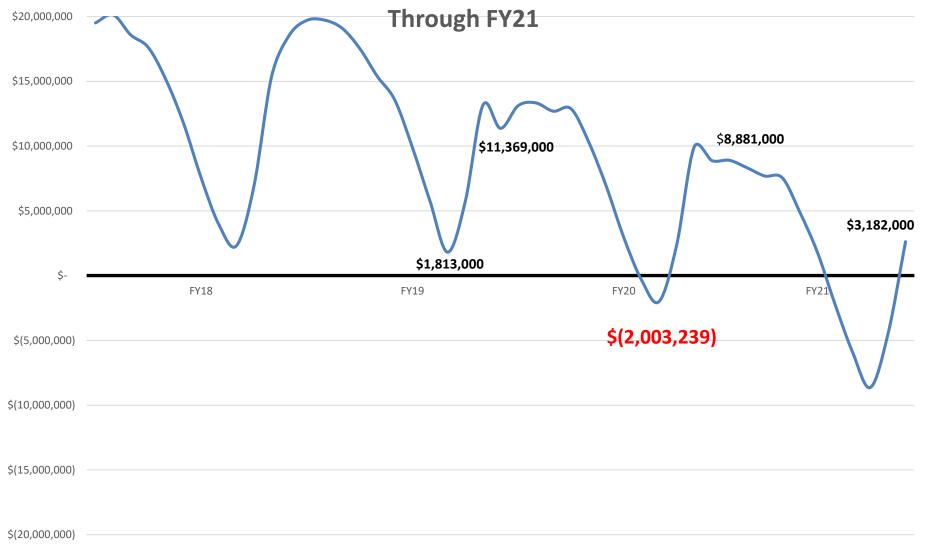


## **Budget Balancing Decisions**

- Reduced fisheries on Columbia River due to expiration of CRSSE
  - Funded:
    - Mainstem fisheries
    - Spring Chinook Yakima River fishery
    - Upper Columbia hatchery broodstock programs
  - Unfunded:
    - Tributary fisheries (many also closed due to low run sizes)
    - Variety of research projects
    - Enforcement



#### State Wildlife Account (Fund 104) Cash Balance Projection



Negative Cash Balance: March 2020



# **Budget Balancing Table**

#### 2019 - 2021 Operating Budget Balance Sheet

(Dollars in Thousands)

	2019 - 21 Biennium		2021 - 23 Biennium	
Problem Statement	FY 2020	FY 2021	FY 2022	FY 2023
Anticipated Structural Deficit (already cut \$2M)	-13,668	-13,668	-13,668	-13,668
Columbia R. Salmon and Steelhead Endorsement (expires July 1)	-1,480	-1,480	-1,480	-1,480
Cost of sustaining 2017-19 one-time enhancements	-2,273	-2,273	-2,273	-2,273
Cost of Living Adjustments and Central Service Cost Increases not Backed by Revenue	-2,369	-3,974	-3,974	-3,974
Legislatively Mandated Efficencies (cuts)	-247	-247	-247	-247
Decline in Federal Block Grants (PR & DJ)	-1,500	-1,500	-1,500	-1,500
Total Problem Statement	-21,537	-23,142	-23,142	-23,142
		1	I	
Solutions and Cuts	FY 2020	FY 2021	FY 2022	FY 2023
			F1 2022	11 2023
General Fund - State Operating Budget Support	15,650	8,500	0	0
General Fund - State Operating Budget Support Cuts in Services		8,500		
	15,650	•	0	0
Cuts in Services	15,650 1,205	0	0	0
Cuts in Services  New salmon production dollars to backfill Mitchell Act	15,650 1,205 1,102	0 1,102	0 0 1,102	0 0 1,102
Cuts in Services  New salmon production dollars to backfill Mitchell Act 2020 Supplemental Request	15,650 1,205 1,102 0	0 1,102 13,540	0 0 1,102 22,040	0 0 1,102 22,040
Cuts in Services  New salmon production dollars to backfill Mitchell Act 2020 Supplemental Request  Cuts to Columbia R. Salmon and Steelhead Activities	15,650 1,205 1,102 0 880	0 1,102 13,540 0	0 0 1,102 22,040 0	0 0 1,102 22,040 0



## **Takeaways**

- We aren't whole in the first fiscal year.
- We have pushed risk to the second fiscal year.
- This seems scary, but put it in context.



# Questions?

