2011 Puget Sound Dungeness Crab Fishery





Rich Childers; Puget Sound Shellfish Manager, Fish Program Mike Cenci; Deputy Chief of Enforcement, Enforcement Program Washington Fish and Wildlife Commission Meeting February 3, 2012

Presentation Outline

- Key elements of the Puget Sound crab fishery policy (C-3609)
- Performance and harvest of the 2011 Puget Sound commercial and recreational crab fisheries
- 2011 crab fishery education and outreach program
- Crab fishery regulation compliance data collected by enforcement and fishery management staff

Puget Sound Crab Fishery Policy C-3609

- A revised policy was adopted by the Commission on October 1, 2010
- Protect and conserve the Puget Sound Dungeness crab resource
- Provides for recreational and commercial fisheries
- Maintains a base recreational season from year to year
 - July Labor Day 5 days per week, including weekends
 - October December Winter Season 7 days/week (dependent on state share remaining after summer season)
 - 5 crab daily bag limit

Develop and implement cooperative education and outreach program

2011-12 Commercial and Recreational Fisheries

WA Dept. of Fish and Wildlife, Information subject to changes and amendments over time

2007 – 2011 Recreational Dungeness Crab Catch Card Statistics

				Total Returns
Season	CRC Issued	CRC Returned	CRC Reported Internet	Internet + Returned
Summer				
2007	226,035	34,400	32,373	29%
2008	212,998	26,037	43,919	33%
2009	239,429	37,128	72,172	46%
2010	211,022	29,406	77,742	51%
2011	233,265	31,222	89,095	52%
Winter				
2007	158,309	10,281	6,388	10%
2008	208,928	10,993	10,871	10%
2009	89,991	11,909	27,382	44%
2010	71,457	9,633	27,346	52%
2011	28,921	4,500	14,100	64%

WA Dept. of Fish and Wildlife, Information subject to changes and amendments over time

Number of Puget Sound Commercial Dungeness Crab Licenses Owned by Individual Fishers or Companies

Limited entry fishery since 1981 Limited to 250 transferable permits

	2011-12 Season		
Number of Licenses Owned	Number of Owners (%)	Number of Licenses	
1	88 (59%)	88	
2	50 (34%)	100	
3	5 (3%)	15	
≥4	5 (3%)	46	
Totals	148	249	

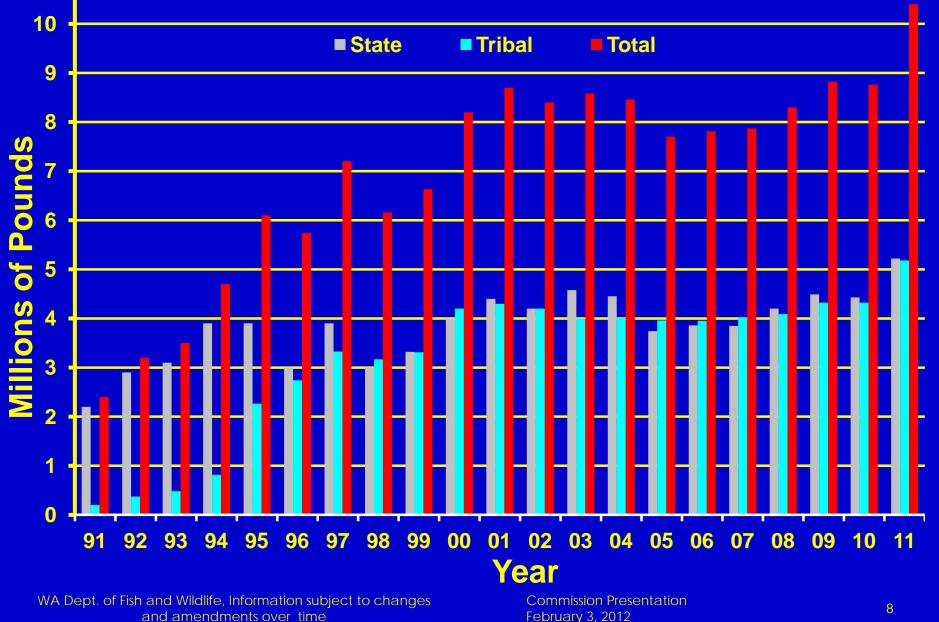
WA Dept. of Fish and Wildlife, Information subject to changes and amendments over time

Recreational and Commercial Fisheries in 2011-12

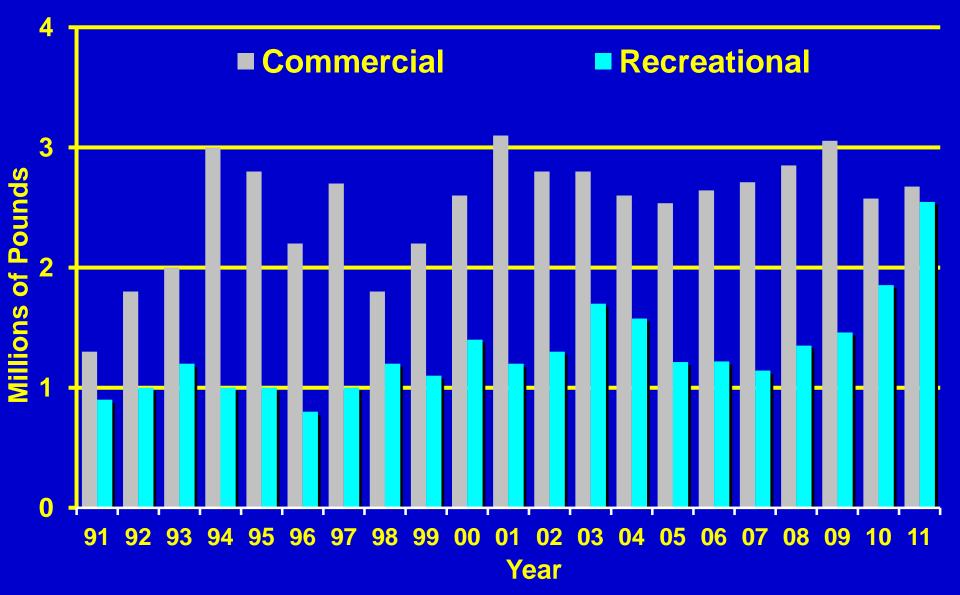
	Summer	Winter	
	Recreational	Recreational	Commercial
Region	Season	Season	Fishery
1	Yes	Yes	Yes
2	Yes	Yes	Yes
3	Yes	Yes	Yes
4	Yes	No	
5	Yes	No	
6	Yes	Yes	

WA Dept. of Fish and Wildlife, Information subject to changes and amendments over time

State and Tribal Dungeness Crab Harvest in Puget Sound (1991-2011)

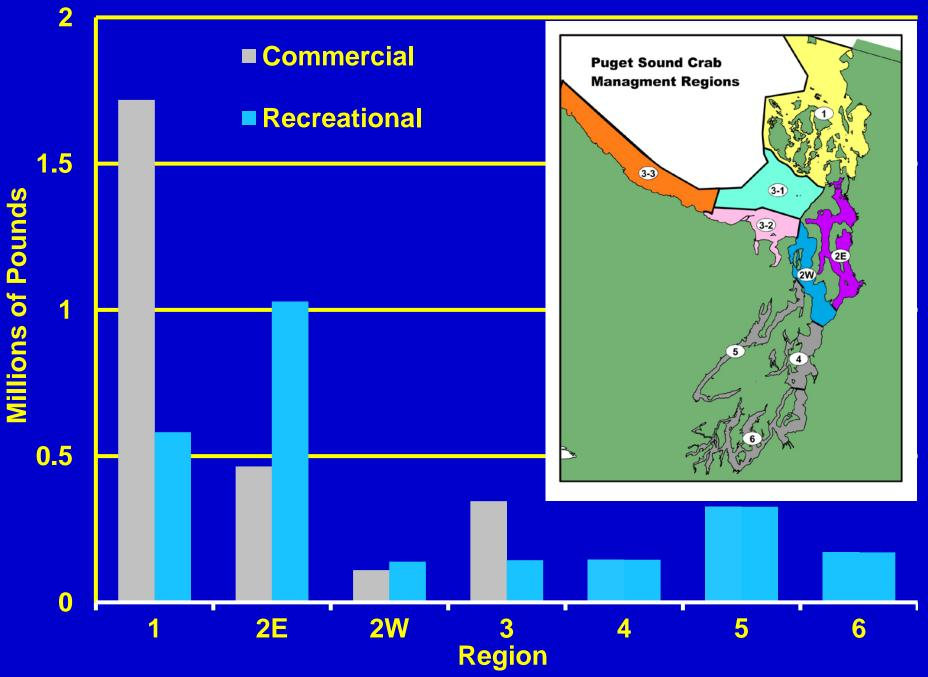


Dungeness Crab Harvest for State Fisheries in Puget Sound (1991-2011)



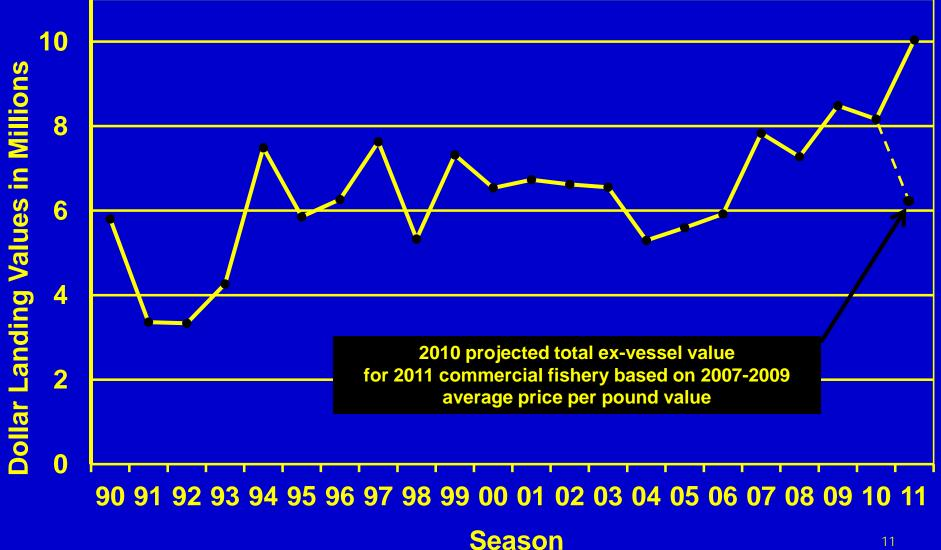
WA Dept. of Fish and Wildlife, Information subject to changes and amendments over time

2012 Dungeness Crab Harvest for State Fisheries by Region



Total Adjusted Ex-Vessel Landing Values for the Puget Sound Commercial Crab Fishery (1990-2010 actual) (2011 projected)

Ex-vessel values were adjusted to 2011 dollars using a Consumer Price Index (CPI) conversion maintained by the United States Department of Labor Statistic



Enforcement - Education - Outreach

WA Dept. of Fish and Wildlife, Information subject to changes and amendments over time

Education and Outreach Program

Long Term Goal Improve Regulation Compliance in the Recreational Dungeness Fishery

- Key Program Message: Know Before You Go
- Education and Outreach partnership and steering committee
 - -WDFW fishery managers and enforcement officers
 - -Puget Sound Anglers
 - -Coastal Conservation on Association
 - -Northwest Marine Trade Association
 - -Recreational crab fishery advisors
 - -Beachwatchers
 - -County MRCs

Education and Outreach Program Focus

- Resource conservation violations
 - Possession of undersized or female crab
 - Rot cord
- Resource allocation violations
 - Exceeding daily llimit
 - Failure to record and report catch
- Closed Season crabbing

2011 Education and Outreach Program

- > 120,000 Crabbing in Puget Sound brochures produced
 - 86,000 mailed to households that purchased crab endorsements prior to the July recreational opening
- > 70,000 waterproof regulation reference cards and calipers
- WSU Beachwachers volunteers stationed high use offload sites
- Boat shows and sportsman events
- Pre season newspaper and radio coverage
- WDFW offload site angler survey
- WDFW enforcement crab fishery emphasis patrols
- WDFW website link specific to Puget Sound crab
- "Report your catch" reminder post cards mailed to all fishers

WA Dept. of Fish and Wildlife, Information subject to changes and amendments over time

2011 Offload Site Angler Surveys



- Surveys: August-September
- Surveys conducted at 21 high use offload sites
- Collect CRC compliance data after crabbing trips are completed
- ➢ 535 fishers surveyed
- 1,757 Crab checked and measured

WDFW Enforcement Crab Rule Compliance Emphasis Patrols



- 32 officers involved in summer
 2011 emphasis
 - Primarily on the water contacts
 - Increased closed season patrol effort in 2011
- 2189 fishers contacted (1790 in 2010)
- 4,729 crab checked (3111 in 2010)

WA Dept. of Fish and Wildlife, Information subject to changes and amendments over time

Results of the Offload Site Angler Surveys and Enforcement Emphasis Patrols

	Enforcement	Offload
Category	Contacts	Site Survey
Possession of undersize crab	8% (10% 2010)	4% (11% 2010)
Possession of female crab	0.9% (0.8% 2010)	0% (<1% in 2010)
CRC in possession	NA	98%
CRC violation (fail to record or inaccurate)	21% (24% in 2010)	18% (21% in 2010)
Exceeding daily limit	1.5% (2% in 2010)	NA

Enforcement Closed Season Compliance Emphasis patrols



WA Dept. of Fish and Wildlife, Information subject to changes and amendments over time

Closed Season Emphasis July 1 – September 5, 2011



42 emphasis patrol days for closed recreational season

798 pots seized with recreational half red-half white buoys

656 pots were scrutinized for proper buoy markings

Of the 656 pots, 41% were properly marked with name address etc

Unknown % of pots were derelict i.e. lost or abandoned

Rot Cord Compliance

- Recreational : 651 pots inspected / 121 no rot cord = 81 % compliance
- Tribal gear: 56 pots inspected / 21 no rot cord = 62% compliance
- State commercial: 9 pots inspected / all had rot cord = 100% compliance
- Canadian: 450 pots inspected / 442 no rot cord = 1.8% compliance

Commercial Violations 2011 Tribal / Non- Tribal

- Gear / crab theft
- Fail to account for catch
- Possess crab w/out documentation
- Commercial fish closed area
- Possess / sell undersized crab

US-Canada Border Patrols

- > Four separate multi-day emphasis patrols
- Two vessels seized
- ➢ 450 crab pots removed



WA Dept. of Fish and Wildlife, Information subject to changes and amendments over time

Violator Types

Hardcore - Opportunistic - Confused / Uneducated



WA Dept. of Fish and Wildlife, Information subject to changes and amendments over time

Summary

- Recreational fisheries were open 5 days per week in all regions from July 1 through Labor Day (Sept 5)
- Winter recreational openings occurred in all regions except 4 and 5
- The total pounds harvested from the recreational fishery reached a record high
- Commercial fishery openings occurred in regions 1, 2, and 3 as per policy C-3609
- The total pounds harvested from the commercial fishery are projected to exceed 2010
- In partnership with organized angler groups and NGOs an extensive crab fishery education and outreach program was implemented in 2011
- Overall the regulation compliance in the recreational fishery improved from 2010

Questions



WA Dept. of Fish and Wildlife, Information subject to changes and amendments over time