# Agenda Item 5 MIGRATORY WATERFOWL SEASONS Rule Briefing, Public Hearing and Rule Action

WAC 232-28-436

### MIGRATORY WATERFOWL SEASONS

### Rule Briefing, Public Hearing and Rule Action

- USFWS Authority: Federal Framework
  - Earliest opening, latest closing date
  - Maximum limits, season length
  - Shooting hours
- State Discretion: WAC
  - Can be more restrictive but not more liberal
  - Season timing, split seasons, zones



# Steps in Approval of Migratory Bird Seasons

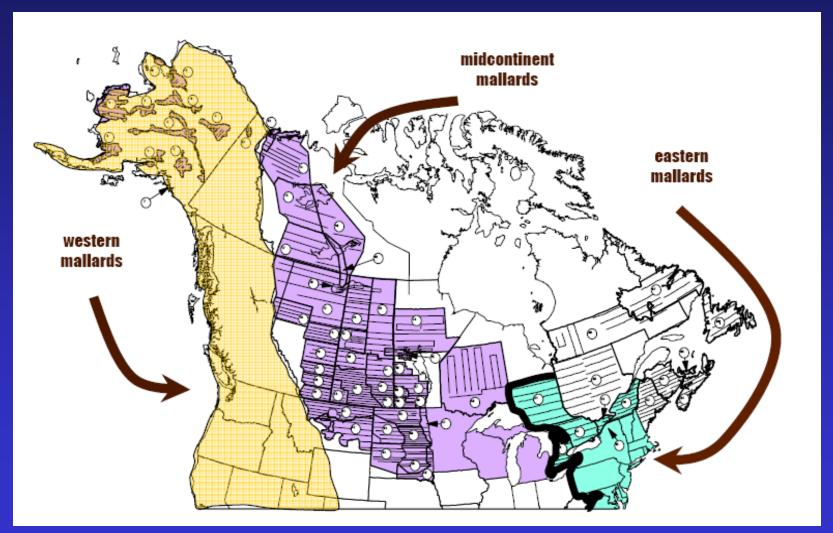
# FRAMEWORK CHANGES **WDFW** PFSC SUBCOMMITTEE **PFSC PFC USFWS SRC USFWS DIRECTOR COMMISSION**

#### **NON-FRAMEWORK CHANGES**

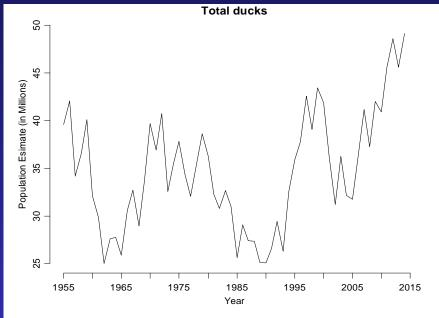


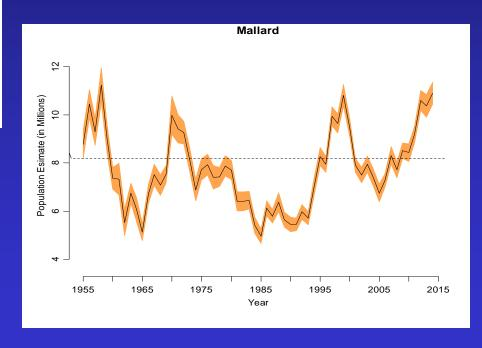


### N. American Mallard Stocks

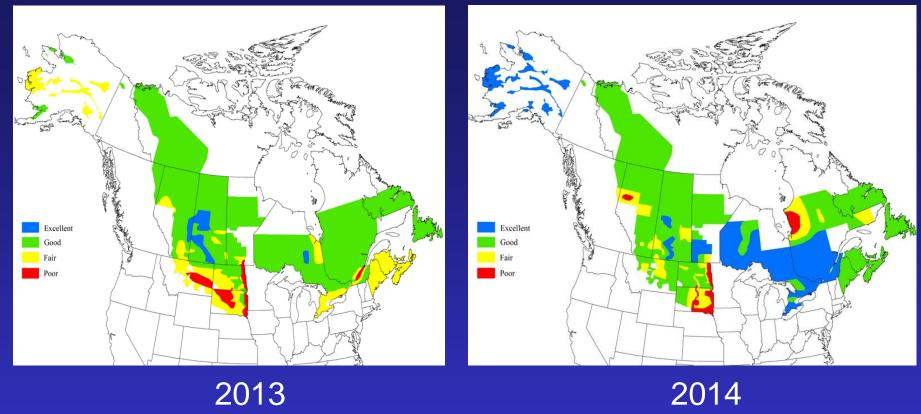


## 2014 Results – All N. Survey Areas



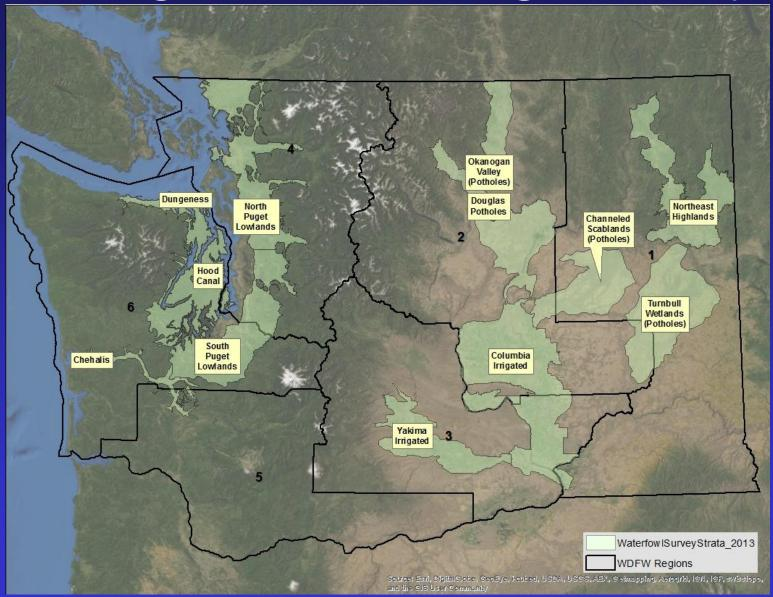


### N. American Habitat Conditions

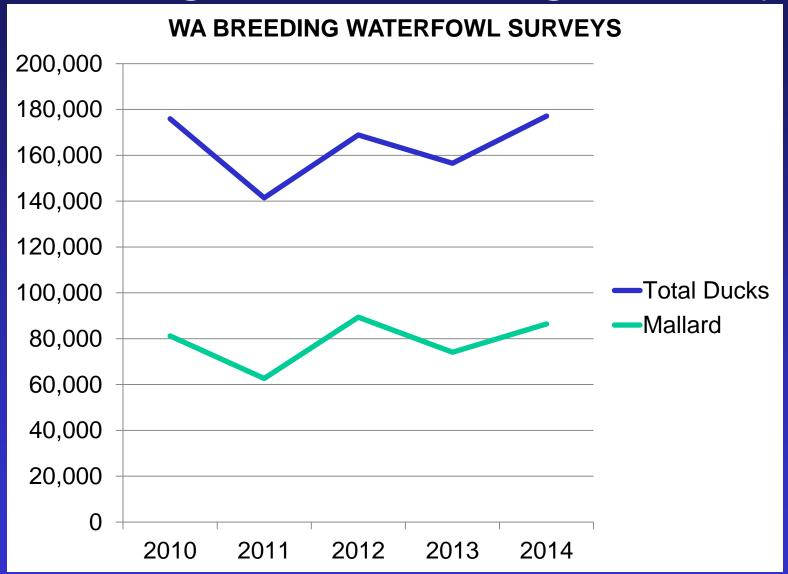


 Habitat conditions for the most part are as good or better than last year.

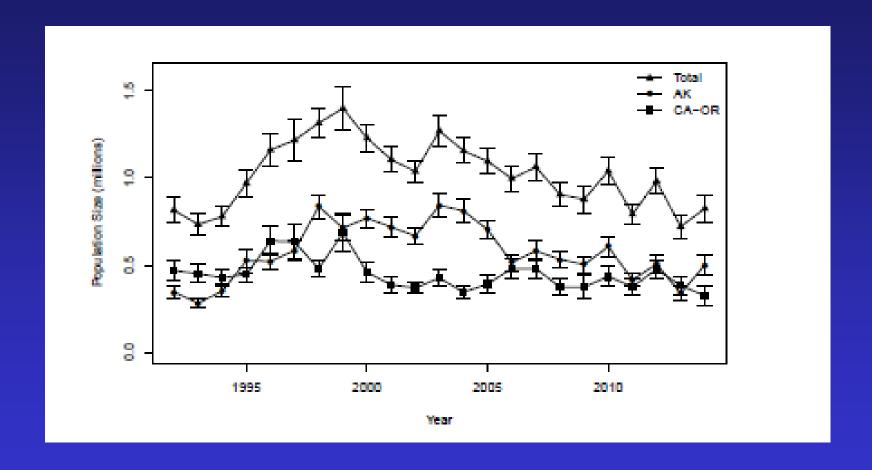
# Washington Breeding Surveys



# Washington Breeding Surveys



### 2014 Western Mallard Trends



# 2014-15 Western Mallard Regulatory Prescription

	Alaska BPOP <sup>b</sup>										
CA-OR BPOP <sup>b</sup>	0	0.05	0.1	0.15	0.2	0.25	0.3	0.35	0.4	0.45	≥0.5
0	$\mathbf{C}$	$\mathbf{C}$	M	L	L	L	L	L	L	L	L
0.05	$\mathbf{C}$	C	$\mathbf{C}$	$\mathbf{R}$	R.	$\mathbf{R}$	M	M	L	L	L
0.10	$\mathbf{C}$	R	$\mathbf{R}$	$\mathbf{R}$	M	L	L	L	L	L	L
0.15	$\mathbf{R}$	R.	M	M	L	L	L	L	L	L	L
0.20	M	R	M	L	L	L	L	L	L	L	L
0.25	L	R	L	L	L	L	L	L	L	L	L
0.30	L	R	L	L	L	L	L	L	L	L	L
0.35	L	R	L	L	L	L	L	L	L	L	L
0.40	L	M	L	L	L	L	L	L	L	L	L
0.45	L	M	L	L	L	L	L	L	L	L	L
0.50	L	M	L	L	L	L	L	L	L	L	L
≥0.55	L	M	L	L	L	L	L	L	L	L	L

<sup>&</sup>lt;sup>a</sup> C — closed season, R — restrictive, M — moderate, L — liberal.

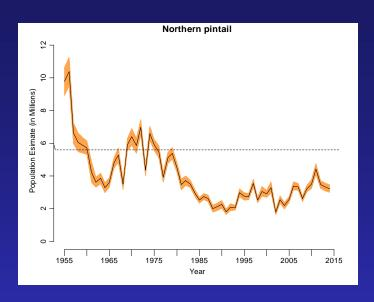
#### 2014-15: Liberal Season

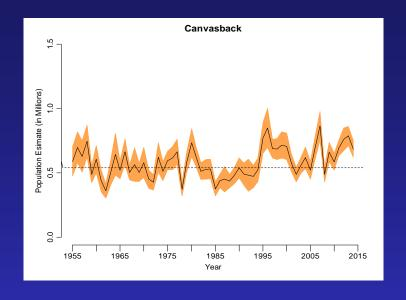
<sup>&</sup>lt;sup>b</sup> Estimated number of mallards (in millions) for Alaska (WBPHS strata 1-12) and in California-Oregon.

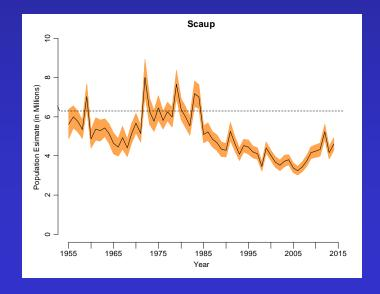
# AHM / Washington Season Timing (From Game Mgmt Plan)

	EAST	ERN W	ASHINGTON	WESTERN WASHINGTON			
Regulation	Days	Limit	Proposed Season	Days	Limit	Proposed Season	
package		total/ mall/ F mall	Timing*		total/ mall/ F mall	Timing*	
Liberal	107	7/7/2	mid-Oct. thru late Jan.	107	7/7/2	mid-Oct. thru late Jan.	
Moderate	93	7/5/2	mid-Oct. – 9 days; remainder early-Nov.	86	7/5/2	mid-Oct. – 9 days; remainder mid-Nov.	
			thru late Jan.			thru late Jan.	
Restrictive	67	4/3/1	mid-Oct. – 9 days; remainder mid-Nov. thru mid-Jan.	60	4/3/1	mid-Oct. – 9 days; remainder mid-Nov. thru early Jan.	

### Pintail, Canvasback, Scaup

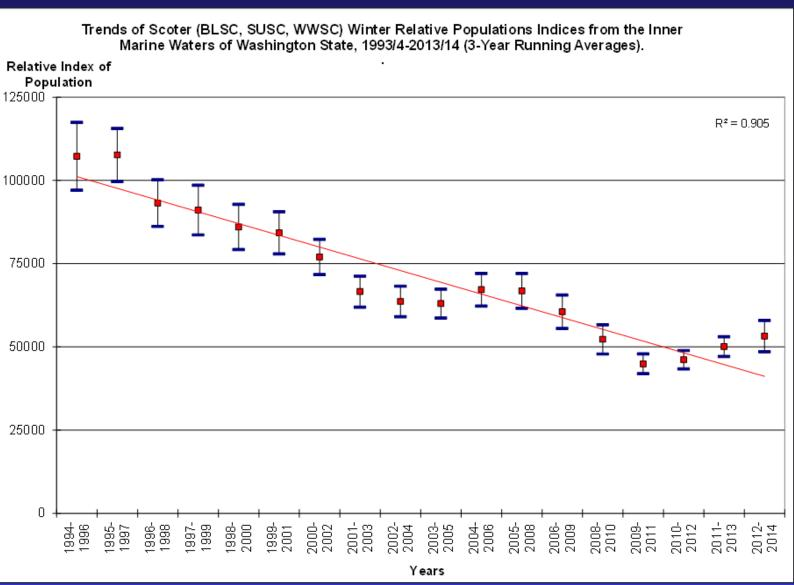






 Independent harvest strategies based on models

### Scoters



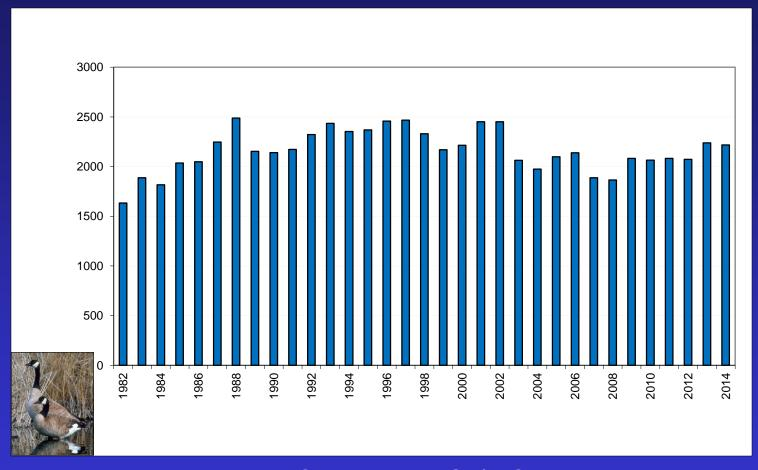
### 2014-15 Duck Season Proposals

- Proposed general duck season dates and limits similar to last year
  - 107 days
    - 2 day youth hunt
    - 105 day general season
  - o 7 ducks, to include not more than:
    - 2 hen mallard, 2 pintail
    - 2 redhead, 1 canvasback, 3 scaup
    - W. WA: 2 scoter, 2 long-tail, 2 goldeneye, 1 harlequin

## Goose Population Status 2014

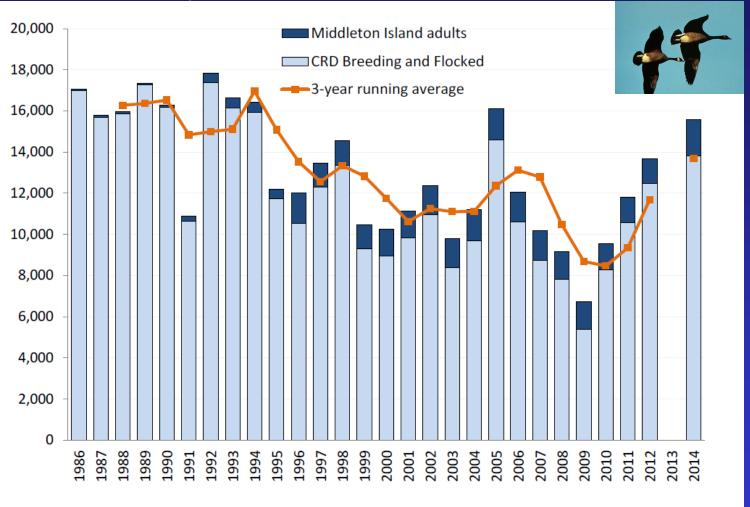


### Eastern WA Canada Goose Nest Trends



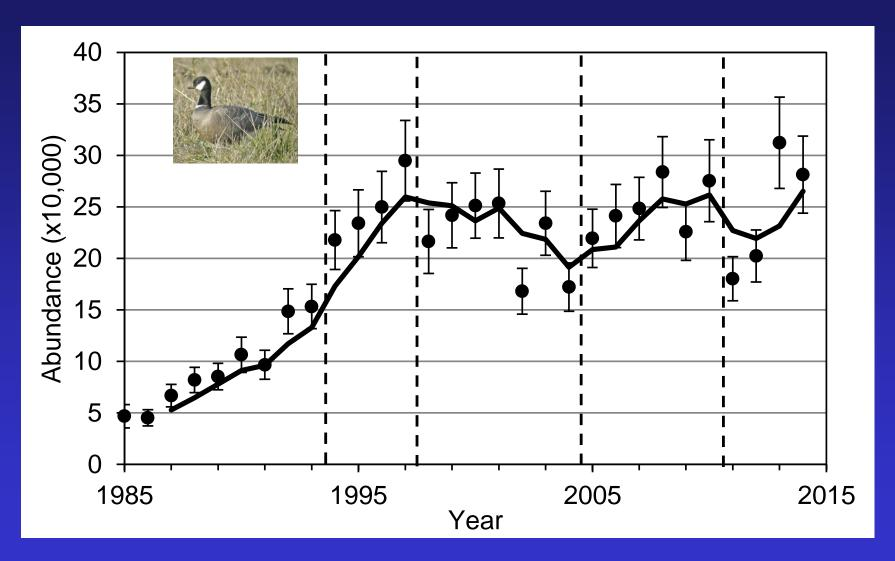
3 yr ave = 2,176

### Dusky Canada Goose Trends

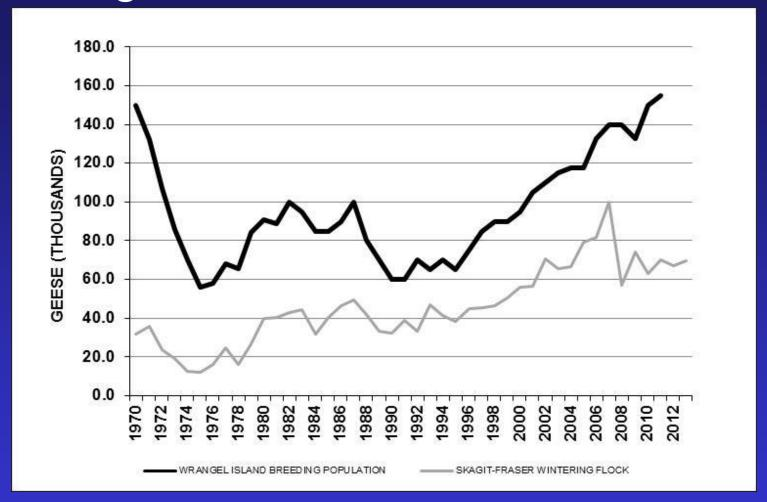


**Figure 2.** Management index for dusky Canada geese, Copper River Delta and Middleton I., Alaska, 1986-2014.

### Cackling Goose Trends

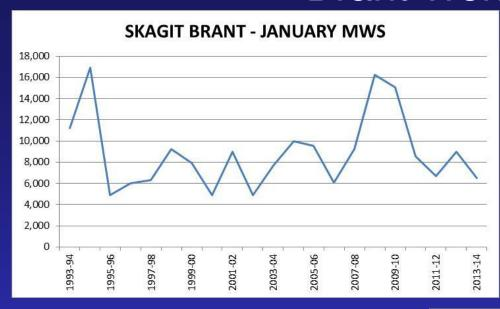


### Wrangel Island Snow Goose Trends

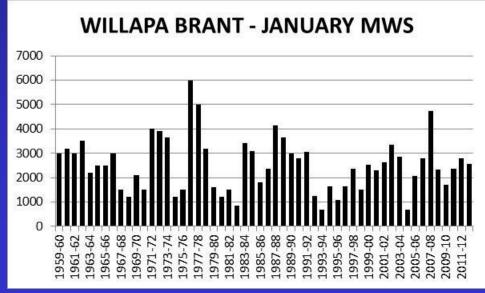


- No breeding estimate since 2011
- 2014: poor production predicted
- 69,865 Skag./Fr. 2013-14 August 8-9, 2014 Commission Meeting

#### **Brant Trends**



Potential 2015-16 season in Clallam Co. (3-yr ave. 2,494)



### 2014-15 Goose Season Proposals

- Season dates and limits similar to last year
- Proposed higher dusky quotas
- Proposed higher limits for cackling geese in Areas 2A / 2B
- Add Jan. 1 hunt day for Area 4



# QUESTIONS?



